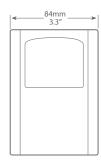
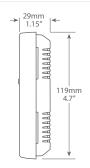
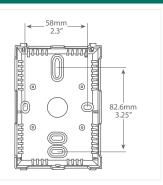


ROOM HUMIDITY / TEMPERATURE TRANSMITTER









HTRC SERIES

PRODUCT DESCRIPTION

The HTRC Humidity/Temperature transmitter incorporates two sensors in one attractive wall mount enclosure for the most efficient environmental monitoring and control system. It uses a field-proven RH sensor to monitor relative humidity and a curve-matched thermistor to measure temperature and provides two analog outputs of either 4-20 mA, or 0-5 Vdc / 0-10 Vdc.

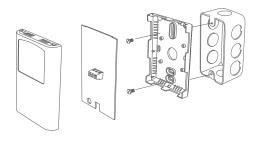
Additional options include an occupancy override button, or LCD display.

TYPICAL INSTALLATION

For complete installation and wiring details, please refer to the product installation instructions.

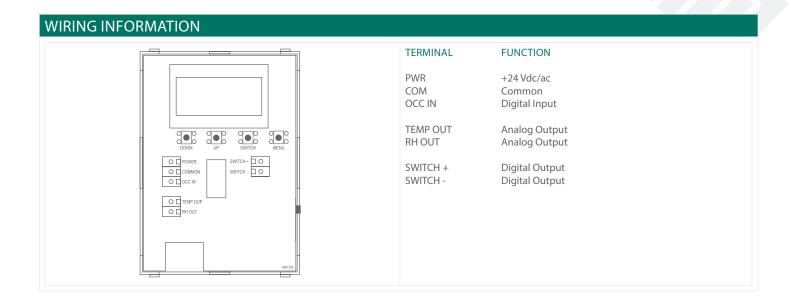
The HTRC series can be mounted directly to a single gang electrical box or directly to a wall. Insulating foam is adhered to the back of the enclosure to provide a thermal barrier from wall temperatures.

A terminal block connection is provided for connection to the Building Automation System.



CDECIFICATIONS				
SPECIFICATIONS				
TEMPERATURE	Sensor: Curve-matched thermistor Accuracy: ±0.2°C (±0.4°F) Range: 0 to 35°C (32 to 95°F) or 0 to 50°C (32 to 122°F), programmable Offset: ±5.0°C programmable Display Units: °C or °F programmable Display Resolution: 0.1° < 100°, 1° > 100°			
HUMIDITY	Sensor: Thermoset polymer based capacitive Accuracy: ±2, 3, or 5 %RH from 5 to 95 %RH Range: 0 to 100 %RH Hysteresis: ±0.8 %RH @ 25°C (77°F) Response Time: 8 seconds Offset: ±20 %RH, programmable Stability: <0.25 %RH/year			
POWER SUPPLY	24 Vac/dc ±10% (non-isolated half-wave rectified)			
CONSUMPTION	60 mA max @ 24 Vdc			
INPUT VOLTAGE EFFECT	Negligible over specified operating range			
PROTECTION CIRCUITRY	Reverse voltage protected and output limited			
OUTPUT SIGNAL	4-20 mA active (sourcing), 0-5 Vdc or 0-10 Vdc (specify when ordering)			
OUTPUT RESOLUTION	10 bit for all signals			
OUTPUT DRIVE @ 24 VDC	Current: 550Ω maximum Voltage: $10K \Omega$ minimum			
PROGRAMMING/SELECTION	Via internal push buttons and on-screen menu			
OPERATING CONDITIONS	0 to 50°C (32 to 122°F), 0 to 95 %RH non-condensing			
WIRING CONNECTIONS	Screw terminal block (14 to 22 AWG)			
ENCLOSURE	White ABS - IP30 (NEMA 1) 84mm W x 119mm H x 29mm D (3.3" x 4.7" x 1.15")			
OPTIONAL LCD DISPLAY	Range: 00.0 to 99.9, 3 digit Symbols: °C, °F %RH, OCC Display Size: 38.1mm x 16.5mm (1.5" x 0.65") Digit Height: 11.43mm (0.45") Backlight: Enable/disable via menu			
OPTIONAL OVERRIDE	Type: Front panel, momentary push button, 2 wire dry contact Switch Ratings: N.O., SPST, 50 mA @ 12 Vdc			
OPTIONAL OCCUPIED INPUT (INCLUDED WITH OVERRIDE OPTION)	Type: Digital input, 0-5 Vdc or dry contact to common Logic: Active low or active high, programmable Action: Causes "OCC" segment to light in display			
COUNTRY OF ORIGIN	Canada			





ORDERING			PART NU
PRODUCT	HTRC	Room Humidity/Temperature Transmitter	HTRC
RH ACCURACY	2 3 5	2% 3% 5%	
LCD DISPLAY	N L	Concealed Viewable	
OUTPUT	I V	4-20 mA 0-5 Vdc or 0-10 Vdc (menu selectable)	
OPTIONS	S	Override switch (includes occupied input)	

NOTE: Greystone Energy Systems, Inc. reserves the right to make design modifications without prior notice.



Copyright ${\mathbin{\circledcirc}}$ Greystone Energy Systems Inc. All Rights Reserved

UMBER