

ACVATIX™

Electromotive actuators in combination with the Intelligent Valve Controller

SAX61.03/HR, SAV61.00/HR



Electromotive actuator to operate Siemens 2-port and 3-port valves, types VVF42..K, VVF42..KC und VXF42.. with 20/40 mm stroke, as control and safety shutoff valves on heating, ventilation, and air conditioning plants.

- Operating voltage AC/DC 24 V, positioning signal 0...10 V with feedback
- For direct mounting on valves; no adjustments required
- Manual adjuster, position and status indication (LED)
- Optional stem heating function available



Use

Electromotive actuator to operate Siemens 2-port and 3-port valves, types VVF42..K, VVF42..KC und VXF42.. with 20 or 40 mm stroke, as control and safety shutoff valves on heating, ventilation, and air conditioning plants, together with the Intelligent Valve Controller.

Type summary

Туре	Stock number	Stroke	Pos. force	Operating voltage	Pos. signal	Pos. time	LED	Manual adjuster ¹⁾	Extra functions		
SAX61.03/HR	S55150-A142	20 mm	800 N	10 / 00 04) /	AC / DC 24 V	AC / DC 24 V	DC 0 10 V	30 s	,	Duck and five	Docition foodbook
SAV61.00/HR	S55150-A146	40 mm	1600 N	AC / DC 24 V	DC 010 V	120 s	V	Push and fix	Position feedback		

¹⁾ Not designed for continuous operation.

Accessories

Electrical accessories

Туре	Stock number	Designation	No.
ASZ6.6	S55845-Z108	Stem heating element	Max. 1

Ordering - Service replacement only

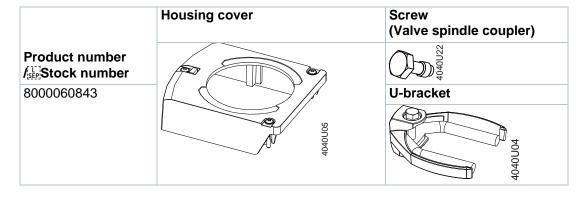
Туре	Stock number	Designation	Number of pieces
SAX61.03/HR	S55150-A142	Actuator	1
ASZ6.6	S55845-Z108	Stem heating element	1

Example

Scope of delivery

Actuators, valves and accessories are supplied in individual packs.

Spare parts



Equipment combinations

Valve type		D	N	PN class	k _{vs} [ı	m³/h]	Data sheet
		SAX	SAV	i it class	SAX	SAV	
2-port valves VV (control or safety shutoff valves)							
VVF42K		51	100 150	450	00 400	160315	N4403
VVF42KC	Flange	6580	100150	16	63100		A6V10794157
3-port valve VX (Control valves for functions "mixing" and "distribution")							
VXF42	Flange	6580	100150	16	50100	160400	N4403

Product documentation

Title	Contents	Document ID
Actuators SAX, SAY, SAV, SAL for valves	Basic documentation: Comprehensive information on the new generation of SAX actuators.	P4040
Electromotive actuators in combination with the Intelligent Valve Controller	Data sheet: Product description: SAX61.03/HR, SAV61.00/HR	A6V11418660

Related documents such as environmental declarations, CE declarations, etc., can be downloaded at the following Internet address:

http://siemens.com/bt/download

Notes

Safety



A

DANGER

Risk of injury caused by hot actuator

Hot media flowing through the valve heats up the metal connecting elements on the actuator.

• Do not touch hot surfaces.



A

CAUTION

National safety regulations

Failure to comply with national safety regulations may result in personal injury and property damage.

• Observe national provisions and comply with the appropriate safety regulations.

Engineering

The actuator is factory configured for equal-percentage characteristic. SAX61.03/HR and SAV61.00/HR does **not** support the following functions:

- · Choice of flow characteristic
- Positioning signal 4...20 mA

Function module AZX61.1 cannot be used!

Mounting

Mounting positions



Maintenance

The actuator is maintenance-free.

Disposal



The device is considered an electronic device for disposal in accordance with the European Guidelines and may not be disposed of as domestic garbage.

- Dispose of the device through channels provided for this purpose.
- Comply with all local and currently applicable laws and regulations.

Warranty

Technical data on specific applications are valid only together with Siemens products listed under "Equipment combinations". Siemens rejects any and all warranties in the event that third-party products are used.

Technical data

Power	SAX61.03/HR	SAV.61.00/HR	
Operating voltage:	AC 24 V ± 20 % / DC 24 V +20 % / -15 % (SELV)		
External supply line fusing (EU)	Fuse slow 610 A		
	Circuit breaker: Max. 13 A, type B, C, D per EN 60898		
	Power source with current limitation of max. 10 A		
Power consumption at 50 Hz: Stem retracts/extends	8 VA / 3.75 W	10 VA / 4.5 W	

Operating data	SAX61.03/HR	SAV.61.00/HR
Positioning times (with the specified nominal stroke)	30 s	120 s
Positioning force	800 N	1600 N
Nominal stroke	20 mm	40 mm
Working stroke range at which the actuator is calibrated	922 mm	-
Permissible media temperature (valve fitted)	-25	130 °C

Signal	Signal inputs				
Positioning signal "Y"		DC 010 V			
	Power consumption	≤ 0.1 mA			
	Input impedance	≥100 kΩ			
	Resolution	<60 mV			
	Hysteresis	<100 mV			

Force	Forced control				
Z posit	Z positioning signal				
	R = 01000 Ω	Stroke proportional to R			
Z connected to G	Z connected to G	Max. stroke 100%			
	Z connected to G0	Min. stroke 0%			
	Voltage	Max. AC 24 V ± 20 %			
		Max. DC 24 V +20 % / -15%			
	Power consumption	≤ 0.1 mA			

Position feedback		
Position feedback U	DC 010 V	
Load impedance	> 10 kΩ resistive	
Load	Max. 1 mA	

Connection cables			
Wire cross-sectional areas		0.131,5 mm ² , AWG ¹⁾ 2416	
Cable entries	Fixed connection cable	1.5 m	
	Number of cores	4 x 0.75 mm ²	
Permissible length for signal wires		10 m	

Protection class			
Housing protective class from vertical to horizontal (see 'Mounting', page 4)	IP 54 as per EN 60529		
Insulation class	As per EN 60730		
AC / DC 24 V	III		

Ambient conditions					
Climatic ambient conditions					
Operation as per IEC 60721-3-3	Class 3K5				
Mounting location	Interior, weather-protected				
Temperature (general)	-5<55 °C				
Humidity (non-condensing)	595 % r.h.				
Transport per IEC 60721-3-2	Class 2K3				
Temperature	-2570 °C				
Humidity	<95 % r.h.				
Storage per IEC 60721-3-1	Class 1K3				
Temperature	-1555 °C				
Humidity	<95 % r.h.				
Max. media temperature when mounted on valve	130 °C				

Directives and standards	SAX61.03/HR	SAV.61.00/HR		
Product standard	EN 60730-x			
Electromagnetic compatibility (field of use)	For residential, commercial, and industrial environment			
EU conformity (CE)	CE1T4501X1 ²⁾	CE1T4503 ²⁾		
RCM conformity	CE1T4515X4 ²⁾	8000078495 ²⁾		
EAC compliance	Eurasien Konformität für alle SAX	Eurasien Konformität für alle SAV		

Environmental compatibility

The product environmental declarations 7173310522A ²⁾, 7173310559Bde ²⁾ and A6V101083254 ²⁾ contain data on environmentally compatible product design and assessments (RoHS compliance, material composition, packaging, environmental benefit, and disposal).

Dimensions and weight	
See "Dimensions" (page 8)	

Accessories					
Stem heating element ASZ6.6 ³⁾	Operating voltage	AC/DC 24 V ± 20 %.			
	Power consumption	50 VA, 30 W			
	Switch-on current (cold)	Max. 8,5 A (max. temperature 85 °C/185 F)			

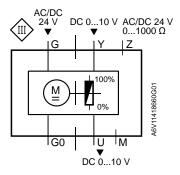
¹⁾ AWG = American wire gauge

³⁾ UL-approved components



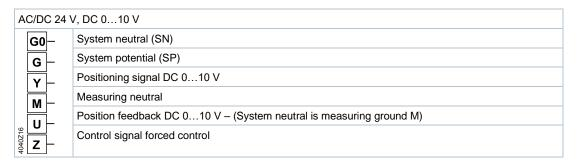
²⁾ The documents can be downloaded at http://www.siemens.com/bt/download

Connection diagram



Connection terminals

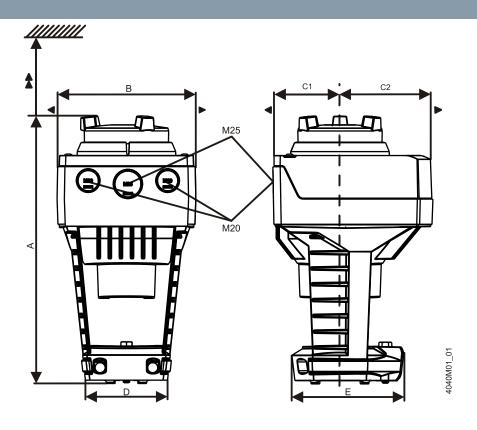
Fixed connection cable 4 x 0.75 mm²



Cable designations

Connection	Code	No.	Color	Abbreviation	Meaning
Actuator.	G	1	Red	RD	System potential AC/DC 24 V
AC / DC 24 V	G0	2	Black	ВК	System zero
	Υ	8	Gray	GY	Signal input
	U	9	Pink	PK	Signal output

Dimensions



Туре	Α	В	С	C1	C2	D	E	•	ÞÞ	kg
SAX61.03/HR 1)	242	124	24 150	68	82	80	100	100	200	1,945
SAV61.00/HR	265									2,070

 $^{^{\}mbox{\scriptsize 1)}}$ Device has fixed connection cable - left cable entry occupied

Dimensions in mm

Revision numbers

Туре	Valid from rev. no.
SAX61.03/HR	Н
SAV61.00/HR	В

Issued by
Siemens Switzerland Ltd
Smart Infrastructure
Global Headquarters
Theilerstrasse 1a
CH-6300 Zug
Tel. +41 58 724 2424
www.siemens.com/buildingtechnologies

© Siemens Switzerland Ltd, 2019 Technical specifications and availability subject to change without notice.