

Cloud capable and communicative damper actuator for adjusting dampers in technical building installations

- Air damper size up to approx. 4 m²
- Torque motor 20 Nm
- Nominal voltage AC/DC 24 V
- Control modulating, communicative, hybrid, Cloud
- Conversion of sensor signals
- Ethernet 10/100 Mbit/s, TCP/IP, integrated web server
- Communication via BACnet IP, Modbus TCP and Cloud

Technical data sheet











Technical data

octric:	al data	

Nominal voltage	AC/DC 24 V
Nominal voltage frequency	50/60 Hz
Nominal voltage range	AC 19.228.8 V / DC 21.628.8 V
Power consumption in operation	8.5 W
Power consumption in rest position	3.5 W
Power consumption for wire sizing	11 VA
Connection supply / control	Cable 1 m, 6 x 0.5 mm ²
Connection Ethernet	RJ45 socket
Parallel operation	Yes (note the performance data)
Torque motor	20 Nm

Functional data

1 didici operation	res (note the performance data)
Torque motor	20 Nm
Torque fail-safe	20 Nm
Communicative control	Cloud
	BACnet IP
	Modbus TCP
Operating range Y	210 V
Input Impedance	34 kΩ
Operating range Y variable	0.510 V
Position accuracy	±5%
Direction of motion motor	selectable with switch L/R
Direction of motion fail-safe	selectable by mounting L/R
Manual override	by means of hand crank and locking switch
Angle of rotation	Max. 95°
Angle of rotation note	adjustable starting at 33% in 2.5% steps (with
	mechanical end stop)
Running time motor	150 s / 90°
Running time motor variable	70220 s
Running time fail-safe	<20 s / 90°
Running time fail-safe note	<20 s @ -2050°C / <60 s @ -30°C
Adaptation setting range	manual
Sound power level, motor	40 dB(A)
Mechanical interface	Universal shaft clamp 1025.4 mm
Position indication	Mechanical
Service life	Min. 60'000 fail-safe positions
Protection class IEC/EN	III Safety Extra-Low Voltage (SELV)
Degree of protection IEC/EN	IP40

Safety data

Protection class IEC/EN	III Safety Extra-Low Voltage (SELV)
Degree of protection IEC/EN	IP40
Degree of protection note	IP54 when using protective cap or protective grommet for RJ45 socket
EMC	CE according to 2014/30/EU
Mode of operation	Type 1.AA



Technical data sheet		VSF24A-LP1
Rated impulse voltage supply / control	0.8 kV	
Control pollution degree	3	
Ambient temperature	-3050°C	
Storage temperature	-4080°C	
Ambient humidity	Max. 95% r.H., non-condensing	
Servicing	maintenance-free	
Weight	2.1 kg	

Safety notes



Weight

- The device must not be used outside the specified field of application, especially not in aircraft or in any other airborne means of transport.
- Outdoor application: only possible in case that no (sea) water, snow, ice, insolation or aggressive gases interfere directly with the device and that it is ensured that the ambient conditions remain within the thresholds according to the data sheet at any time.
- Only authorised specialists may carry out installation. All applicable legal or institutional installation regulations must be complied during installation.
- The device may only be opened at the manufacturer's site. It does not contain any parts that can be replaced or repaired by the user.
- · Cables must not be removed from the device.
- To calculate the torque required, the specifications supplied by the damper manufacturers concerning the cross-section, the design, the installation site and the ventilation conditions must be observed.
- The device contains electrical and electronic components and must not be disposed of as household refuse. All locally valid regulations and requirements must be observed.

Product features

Mode of operation

The actuator is controlled via the Cloud, BACnet IP or Modbus TCP and drives to the position defined by the control signal. Various data points can be written and read via the same interfaces.

Hybrid mode:

The actuator receives its analog control signal from the higher level controller and drives to the position defined. Using the Cloud, BACnet IP or Modbus TCP, various data points can be read and with the exception of the control signal written.

Converter for sensors

Connection option for two sensors (passive sensor, active sensor or switching contact). The actuator serves as an analogue/digital converter for the transmission of the sensor signal to the higher level system.

Communication

The parametrisation can be carried out through the integrated web server (RJ45 connection to the web browser), by communicative means or via the Cloud.

Additional information regarding the integrated web server can be found in the separate documentation.

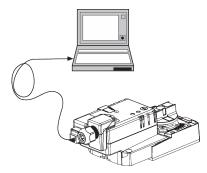
"Peer to Peer" connection

http://belimo.local:8080 The Notebook must be set to "DHCP". Make sure that only one network connection is active.

Standard IP address:

http://192.168.0.10:8080 Static IP address Password (read-only):

User name: «quest» Password: «quest»



Simple direct mounting

Simple direct mounting on the damper shaft with a universal shaft clamp, supplied with an anti-rotation device to prevent the actuator from rotating.

Data recording

The recorded data (integrated data recording for 13 months) can be used for analytical purposes. Download csv files via web browser.

Manual override

By using the hand crank the damper can be actuated manually and engaged with the locking switch at any position. Unlocking is carried out manually or automatically by applying the operating voltage.

Adjustable angle of rotation

Adjustable angle of rotation with mechanical end stops.

High functional reliability

The actuator is overload protected, requires no limit switches and automatically stops when the end stop is reached.

Home position

The first time the supply voltage is switched on, i.e. at the time of commissioning, the actuator carries out an adaption, which is when the operating range and position feedback adjust themselves to the mechanical setting range.

The actuator then moves into the position defined by the positioning signal.



Adaptation and synchronisation

An adaption can be triggered manually by pressing the "Adaption" button. Both mechanical end stops are detected during the adaption (entire setting range).

The actuator then moves into the position defined by the positioning signal.

Accessories

Electrical accessories	Description	Туре
	Grommet for RJ connection module, 50 pcs.	Z-STRJ.1
	Connection cable 5 m, A: RJ11 6/4 ZTH EU, B: 6-pin for connection to service socket	ZK1-GEN
Service tools	Description	Туре
	Service Tool, with ZIP-USB function, for configurable and communicative Belimo actuators, VAV controller and HVAC performance devices	ZTH EU

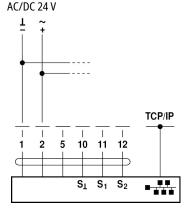
Electrical installation



Supply from isolating transformer.

Parallel connection of other actuators possible. Observe the performance data.

Wiring diagrams




Cable colours:

1 = black 2 = red

5 = orange

10 = yellow-black 11 = yellow-pink

12 = yellow-grey



Connection of a notebook for parametrisation and manual control via RJ45.

Optional connection via RJ45 (direct connection Notebook / connection via Intranet or Internet) for access to the integrated web server

Functions



The connection diagrams shows connections for the first sensor on terminal S1, while the second sensor can be connected identically on terminal S2.

Parallel use of different sensor types is permitted.

For hybrid operation, S1 is used for the control signal Y and must be configured as an active sensor.



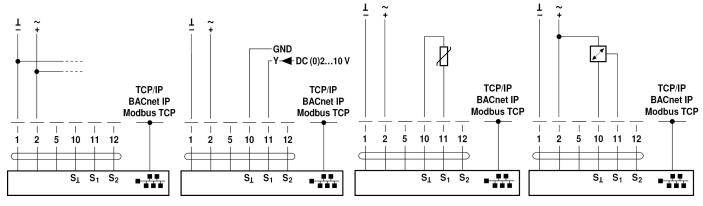
Functions for actuators with specific parameters (Parametrisation necessary)

TCP/IP (Cloud) / BACnet IP / Modbus
TCP
TCP/IP (Cloud) / BACnet IP / Modbus
TCP with analogue setpoint (Hybrid

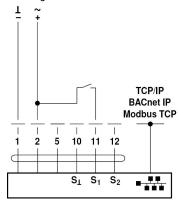
TCP with analogue setpoint (Hybrid operation)

Connection of passive sensors

Connection of active sensors

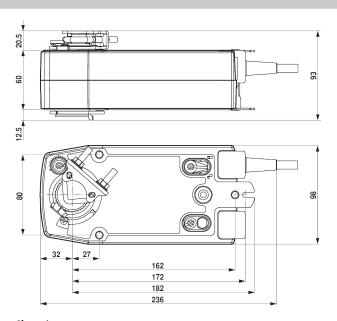


Switching contact connection



Dimensions

Dimensional drawings



Clamping range

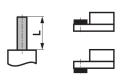
0]			\]
1022	10		1425.4
OI			
1925.4		.4 12	

Shaft length

Min. 85

Min. 15





Further documentation

- General notes for project planning
- Instruction Webserver
- Description Protocol Implementation Conformance Statement PICS
- Description Modbus register
- Description clientAPI

Application notes

• For digital control of actuators in VAV applications patent EP 3163399 must be considered.